

DURABLE - DEPENDABLE A WINNER IN ANY ENVIRONMENT





Anodized Aluminum Alloy Lightweight & Durable • Variety of Sizes & Options • Custom Available



MANUFACTURER OF QUALITY CARTS SINCE 1961





VARIETY OF SIZES, INTERIORS AND CUSTOM CARTS



Style "B" Interio

The L-77 Offers a Choice of Interior Styles or Custom

L-66 and L-70

An industry standard for over 45 years!

Extremely popular closed type anodized aluminum carriers. In any environment: healthcare, hotel or laundry, this model will perform for decades!

Standard features include: Recessed handles on both sides, perimeter bumper, adjustable shelves, standard 6" wheels and casters (2 rigid, 2 swivel). Additional shelves available. Cart is sealed with your choice of vinyl cover (variety of colors) with zipper or Velcro closures. **NEW** transparent pass-through covers now available.

Choose either a Flexible Front Cover in a choice of colors or NEW Optional "Pass-Through" (transparent strips) cover - Choice of Velcro or Zipper Closures.

Our most popular model. This closed type anodized (guaranteed never to rust!) aluminum cart is FULLY EQUIPPED with: adjustable horizontal shelves and permanent vertical shelf di-

viders, recessed handles on both sides, perimeter bumper and 6" wheels and

L-77 is available with a variety of shelv-

• Cart is sealed with your choice of vinyl cover (variety of colors) with zipper or Velcro closures or **NEW** transparent

ing arrangements or your custom de-

casters (2 rigid, 2 swivel).

pass-through cover.

L-77

sign.



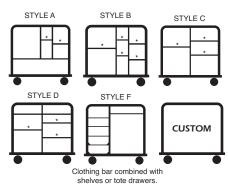


L-70 Standard height of 66" and above. 4 shelves - 3 adjustable plus base.



Tan

Dark Blue Slate Blue Gray Teal





Create A Custom Interior Here are a few customer ideas for the L-77 1. Hanging bar for clothing 2. Pull-out drawers and tote boxes

UDLY MADE

IN THE U.S.A.





See options and sizes of carts on back page. For Assistance with this Product - Call our Experts at 800-826-1245









OUTSTANDING CRAFTSMANSHIP = TIME TESTED QUALITY = MOBILITY



L-767

The Ultimate Security Cart with Bi-fold Locking Doors

Lock up Linen, Central Supplies, Scrubs or Disaster/Haz-Mat Items in this model and worry no more! Standard with 2 adjustable shelves. Also may be equipped with any of the model L-77's multi-compartment shelving compartments or tote drawers positioned in the cart for supplies. Call for design assistance.

Standard features include: Recessed handles on both sides, perimeter bumper, adjustable shelves, 6" wheels and casters (2 rigid, 2 swivel). Doors are made from .090 anodized aluminum with stainless steel hinges and 3 point aircraft-type lock with key (keyed alike or different). Doors fold into each other, then latch to sides of cart. Digital locks NOW avail-



With L-66 interior 3 shelves - 2 adjustable plus base.



L-767 Shown with Style "B" interior see L-77 shelving options. Choose from A,B,C,D,F or custom.



Design Your Own Interior. Shown here with shelving and lower pull out storage drawers



- Pull out shelf on drawer glides
- Tote box drawers any number you need
- Custom interiors
- Exterior color upgrade







EIRE

RETARDANT

See options and sizes of carts on back page. For Assistance with this Product - Call our Experts at 800-826-1245







L-Series Linen Carts by TECNI-QUIP STANDARD FEATURES AND OPTIONS

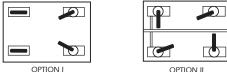


STANDARD:

 SUPERIOR "PLATE-TYPE" CASTERS, are placed on all TECNI-OUIP carts. <u>Standard:</u> (Option I) 2 rigid and 2 swivel - allows cart to be pushed in a straight line

<u>UPGRADE:</u> (Option II) Directional caster system. Push footpedal and all casters to go swivel for 360° mobility, push pedal other direction, all casters to go a 2 rigid and 2 swivel position for pushing cart in a straight

Note: Larger casters may be purchased for outdoor or custom towing purposes



OPTION II

SUPERIOR WHEELS*:

Non-marking Wheels equipped with Precision Ball Bearings are placed on all TECNI-OUIP carts. Quiet and Smooth Rolling. <u>Standard:</u> 6" x 2", Superior Precision Ball Bearing wheels, all terrain tread. Smooth and effortless roll.

UPGRADE: 8" x 2" Superior Precision Ball Bearing wheels, all terrain tread. Rule of thumb, larger wheels will create any cart to roll even eas-ier, suggested for large sized carts.

NOTE: C-Cell is equipped with 6" post-type casters.

*Please indicate the surface cart is to be pushed on (carpet, tile, outdoor surfaces, other) our sales engineers may suggest another type of tire tread for your situation.

CONSTRUCTION: Carts are formed from anodized aluminum .063" thick; conform to marine and military specifications. Upper frame members are created from one-piece extruded anodized aluminum tubular sections 1.50" diameter.

ADJUSTABLE SHELVES: Adjustable at 1/2" increments. Formed from one piece aluminum alloy sheets. Edges form down 1" and hemmed. Custom interior shelves available.

CART COLOR: Standard: Silver.

UPGRADES: Vanilla, Champagne and Oak; all in vinyl laminated alu-minum or powder coat to a custom color.

FRONT COVERS:

Standard: Standard in 16 oz. vinyl impregnated nylon, Fire retardant material. Colors: Slate Blue, Tan, Dark Blue, Teal, Grey and Mauve. Custom colors additional.

Optional: Transparent for full view of inventory.

Velcro or Zipper Closures: - Please choose.

UPGRADE: New Pass Through transparent overlapping strips - keeps cover down and linen easily accessible. All materials fire-retardant.

"ERGONOMIC" RECESSED GUIDE BARS - Carts "nest" to save space.

. I.D. ROUTING SIGN: Located on pushing side of cart. Allows you to designate cart to specific area.

PERIMETER & VERTICAL BUMPERS: High impact resistant vinyl protects walls and corners; will not mark or oxidize.

LOCKING DOORS:

Heavy duty aluminum built in bi-fold manner. Doors fold into each other and wrap and secure on pushing side of cart. (Note adds approximated 2" to each of cart's length when opened and folded back to the secured position on carts pushing sides). Locking Mechanism: Equipped with 3 point aircraft lock with key (all carts can be keyed alike) or choose NEW digital lock.

MODEL	SIZE			
L-66-1	24"W x 36"L x 51"H			
L-66-2	24"W x 48"L x 60"H			
L-66-3	24"W x 54"L x 60"H			
L-66-4	24"W x 60"L x 60"H			
L-66-5	24"W x 66"L x60"H			
L-66-6	30"W x 60"L x 60"H			
L-66-7	30"W x 66"L x 60"H			
L-66-8	30"W x 72"L x 60"H			
Custom Available - Call with your requirements Vinyl front cover or optional locking door				

MODEL	SIZE		
L-66-C	24"W x 24"L x 50"H		
L-66-C1	24"W x 24"L x 60"H		
L-70-C1	24"W x 24"L x 70"H		
L-70-C2	24"W x 36"L x 70"H		
Custom Available - Call with your requirements			

MODEL	SIZE
L-70-1	24"W x 48"L x 66"H
L-70-2	24"W x 54"L x 66"H
L-70-3	24"W x 60"L x 66"H
L-70-4	24"W x 66"L x 66"H
L-70-5	30"W x 60"L x 66"H
L-70-6	30"W x 66"L x 66"H
L-70-7	30"W x 60"L x 78"H
L-70-8	30"W x 66"L x 78"H
L-70-9	30"W x 72"L x 78"H

MODEL	SIZE				
L-767-1	24"W x 48"L x 51"H				
L-767-2	24"W x 48"L x 60"H				
L-767-3	24"W x 60"L x 60"H				
L-767-4	24"W x 66"L x 60"H				
L-767-5	30"W x 60"L x 60"H				
L-767-6 30"W x 66"L x 66"H					
Custom Available - Call with your requirements Vinyl front cover or optional locking door					

Overall Dimensions:

W + 2 = Total width of cart including bumper L + 2 = Total length of cart including bumper H = Overall height of cart, floor to top of cart

- 1						
	MODEL	SIZE				
s	L-77-1	24"W x 48"L x 60"H				
	L-77-2	24"W x 54"L x 60"H				
	L-77-3	24"W x 60"L x 60"H				
	L-77-4	24"W x 66"L x 60"H				
	L-77-5	30"W x 60"L x 60"H				
	L-77-6	30"W x 66"L x 60"H				
	L-77-7(Tall)	30"W x 60"L x 66"H				
	L-77-8(Tall)	30"W x 66"L x 66"H				
	L-77-9(Giant)	30"W x 60"L x 78"H				
	L-77-10(Giant)	30"W x 66"L x 78"H				
	L-77-11 (Giant)	30"W x 72"L x 78"H				
	Custom Available	- Call with your requirements				

Custom Available - Call with your requirements

OPTIONS:

PARKING BRAKES: Parking Brake located on one swivel caster.

• Towing Hitches: Variety available: Please contact TECNI-QUIP for information and price list.

Guide-out Shelves: Pull shelf towards you to gather supplies, sturdy and easy to use for all models. Call us to discuss this option.

• Storage Drawers: Choose from either metal drawers or plastic tote drawers with interior dividers.

- Hanging Bars for Clothes: Can be inserted into cart full length or incorporated into multi-compartment design with shelving.

Labeling or Logo: Label your carts with custom transit information or enhance it with your company logo. Consult TECNI-QUIP for pricing.

Special I.D. or Inventory signage display frames:

(1) See thru inventory pocket sewn on front cover of cart.

(2) Aluminum inventory frame riveted to outside of cart.

Shelf Dividers: Moveable "T" partitions that securely attach to full length shelves, approx. 12" high. Assist to divide and organize inventory.

Over the road transport kit: If you will be placing these carts on a truck for transport from laundry or store room to a facility on a weekly or daily basis we highly suggest installing this upgrade to prevent wear and tear. Consists of additional soft bumpers or rolling donut bumpers, Stainless vertical protection bumpers, webbing with guick release locks on covers + more





For Assistance with this Product - Call our Experts at 800-826-1245







A Proven Leader Since 1961



Open Cart Model

Extremely Durable and Pushes Like NO Other Open Cart that has ever been manufactured!





Optional enclosure bars spaced every 6 inches



L-55 and L-60

L - Series Open Carts are 10 x easier to push in comparison to wire or steel carts... GREAT American Engineering is the reason...

- L-Series cart models are constructed around a strong solid durable base (not a shelf or welded dolly).
- A beautiful arched frame is placed on the base and secured with several hardware systems (will not shake or sway)
- Pushes extremely easily on large ball bearing
 6"x 2" or 8" x 2" Non-Marking Wheels with all the same sizes and colors as before!
- All Aluminum Construction Aircraft Aluminum Construction throughout.
- Rounded Styling looks great in your corridors but provides so much more... NO sharp dangerous corners & Drape Covers last 5X as long!

Cart Model	Overall Size	Drape Cover
L-55-1	24"W x 36"L x 51"O.H.	DC-24-361
L-55-2	24"W x 48"L x 60"O.H.	DC-24-480
L-55-3	24"W x 54"L x 60"O.H.	DC-24-540
L-55-4	24"W x 60"L x 60"O.H.	DC-24-600
L-55-5	24"W x 66"L x 60"O.H.	DC-24-660
L-55-6	30"W x 60"L x 60"O.H.	DC-30-600
L-55-7	30"W x 66"L x 60"O.H.	DC-30-660

Cart Model	Overall Size	Drape Cover		
L-60-1	24"W x 36"L x 66"O.H.	DC-24-366		
L-60-2	24"W x 48"L x 66"O.H.	DC-24-486		
L-60-3	24"W x 54"L x 66"O.H.	DC-24-546		
L-60-4	24"W x 60"L x 66"O.H.	DC-24-606		
L-60-5	24"W x 66"L x 66"O.H.	DC-24-666		
L-60-6	30"W x 60"L x 66"O.H.	DC-30-606		
L-60-7	30"W x 66"L x 66"O.H.	DC-30-666		
L-60-8	30"W x 66"L x 78"O.H.	DC-30-668		
Custom Capabilities - Call us with your ideas				



Standard Features, Cover Colors, Options & More See Reverse Page

Made in the USA Since 1961







L-55 Standard height of 60" and below. 3 shelves

L-60 Standard height of 66" and above. 4 shelves









960 Crossroads Blvd. • Seguin, Texas 78155 • Local & Int'l Ph: 830-401-4400 Fax: 830-401-0600 www.tqind.com • Email: tqcarts@tqind.com • Toll Free 800-826-1245 ht ve. Your ideas can be created!







Open Cart Model

STANDARD FEATURES AND OPTIONS

Standard features include:

- All Aircraft Quality Anodized Aluminum throughout
- Solid Metal Base/Lower Shelf (Joint **Commission Loves This!)**
- Shelves are Solid and Reinforced lint wipes off with a glide of the hand.
- Easily Adjustable Shelves at ½" Increments 6" or 8" Ball Bearing Superior Wheels -(compare with other manufactures who place 5" or black-tread wheels on a cart) Covers are manufactured by TECNI-QUIP in an air-barrier fabric and fit the carts like of glove! Choice of Colors and Fabrics Custom sizes and features, -affordable and available in normal delivery time.

Caster Options:





OPTION I: STANDARD

OPTION II: UPGRADE

BALL BEARING "OUIET" WHEELS: Non-marking Wheels equipped with Precision Ball Bearings are placed on all TECNI-QUIP carts. Quiet and Smooth Rolling.

Standard: 6" x 2", Superior Precision Ball Bearing wheels, all terrain tread. Smooth and effortless roll.

UPGRADE: 8" x 2" Superior Precision Ball Bearing wheels, all terrain tread. Rule of thumb, larger wheels will create any cart to roll even easier, suggested for large sized carts.

*Please indicate the surface cart is to be pushed on (carpet, tile, outdoor surfaces, other) our sales engineers may suggest another type of tire tread for your situation.

• Construction: Carts are formed from anodized aluminum .063" thick; conform to marine and military specifications. Upper frame members are created from one-piece extruded anodized aluminum tubular sections 1.50" diameter.

Adjustable Shelves: Adjustable at 1/2" increments. Formed from one piece aluminum alloy sheets. Edges form down 1 and hemmed. Custom interior shelves available.

 PERIMETER & VERTICAL BUMPERS: High impact resistant vinyl protects walls and corners; will not mark or oxidize.

Cart Color: Sparkling Silver anodized aluminum. <u>Upgrade</u> with a custom powder coat color of your choice

COVERS:

Standard: Drape Covers are manufactured at our factory for Perfect Fit. Your choice of 10 oz. staph check vinyl or 400 Poly Denier – both fire retardant.

Variety of Colors: Slate Blue, Tan, Dark Blue, Teal, Grey and Mauve. Custom colors additional. Your choice of Velcro or Zipper Closures.

• UPGRADES:

a. Transparent Front - allows clear vision of inventory

b. NEW Pass-Through overlapping strips - keeps cover down and linen easily accessible.

c. I.D. or Inventory List transparent pocket - sewn to front of side of cover 9"x12".

d. Reject linen bag.



Reject linen bag Inventory pocket

Pass-thru cover

OPTIONS:

• PARKING BRAKES: Parking Brake located on one swivel caster.

Storage Drawers (A&B): Choose from either metal drawers or plastic tote drawers with interior dividers. (see below)

Hanging Bars for Clothes (A&C): Can be inserted into cart full length or incorporated into multi-compartment design with shelving. (see below)

Shelf Dividers (D): Moveable "T" partitions that securely attach to full length shelves, approx. 12" high. Assist to divide and organize inventory. (see below)

CAN DRAW IT. A. Totes plus hanging bar and a second D С 252 E. -Totes plus 2 shelves



For Assistance with this Product - Call our Experts at 800-826-1245

B.









SPD SERIES SMALL ANODIZED **ALUMINUM CARTS**



Ultra Light Weight • Ergonomic Durable • Environmentally Friendly

SMALL PUSH CARTS

At last! A selection of small carts that fit so many requirements in the health care environment. As an added benefit they are lightweight, easy to keep clean and push with ease.

- Wire or solid aluminum shelf models
- Full drape covers available for all sizes see reverse side for details and photos
- Variety of sizes*
- Top quality, non-marking 5" wheels
- Top may be recessed or flush •
- . Push handles and bumpers
- Custom capabilities, affordably built to your specifications •

SPD-904					
MODEL SIZE					
SPD-904-S	20"Wx36"Lx40"O.H.				
SPD-904-1 20"Wx42"Lx40"O.H					
SPD-904-2	20"Wx48"Lx40"O.H.				
SPD-904-3 20"Wx48"Lx51"O.I					
SPD-904-4	20"Wx54"Lx51"O.H.				
SPD-904-5 20"Wx54"Lx54"O.H.					
Custom Sizes - Call with your requirements					

HS-W-P					
MODEL	SIZE				
HS-W-P-1	21"w x 42"L 40" o.H.				
HS-W-P-2	21"w x 48"L 40" о.н.				
Other models available in Stainless and Plastic - Call us for details.					

Drape Covers are available for all of the models above contact us for pricing



HS-W-P Equipped with Donut Bumpers



SPD-907-4 20"w x48"L x40"ОH 1 Adjustable Shelf + Base Front Cover - Variety of Colors

SPD-907-3				
SPD-907-1	20"W x36"L x32"O.H.			
SPD-907-2	20"w x36"L x40"о.н.			
SPD-907-3	20"w x42"L x40"0.H.			
SPD-907-4	20"W x48"L x40"O.H.			
SPD-907-5	20"w x48"L x51"о.н.			
SPD-907-6	20"w x48"L x57"о.н.			
SPD-907-7	20"w x54"L x51"0.H.			
SPD-907-8	20"w x54"L x57"О.Н.			
Custom Sizes - Call with Your requirements.				



Silver

Standard



For Assistance with this Product - Call our Experts at 800-826-1245

Tecni-Quip A division of TQI, Ilc

960 Crossroads Blvd. • Seguin, Texas 78155 • Local & Int'l Ph: 830-401-4400 Fax: 830-401-0600 www.tgind.com • Email: tgcarts@tgind.com • Toll Free 800-826-1245



SPD-907

The Ultimate Small Enclosed Linen Cart, Only Available From Tecni Quip. Affordable, Attractive and Easy to Push - this is the best small linen cart ever invented!

Standard cart includes:

- · Push-handle on top or recessed
- Perimeter bumper and adjustable shelves
- Top quality, non-marking 5" casters and wheels
- Flexible vinyl front cover in a variety of colors with Velcro closure
- Variety of decor exterior colors or finishes available
- Optional topper available: 4" deep guard placed on top of cart to store additional items

Affordable custom sizes are the SPD-Se ries specialty - Contact us with your dimensions & ideas!



SPD-904

Equipped with Full

Perimeter Bumpers

Variety of Exterior Colors

Champagne

Oak

Vanilla



SPD SERIES

SMALL ANODIZED ALUMINUM CARTS LOCKING DOORS



SPD-909 Locking Door Carts Variety of Sizes, Options & Custom





SPD-909-2 20"x36"x40"

SPD-909-2 Upgrade Vanilla Exterior Color

Custom is SPD-909's Speciality

Contact us with your dimensions

& ideas!



SPD-909-6 20"x48"x57"

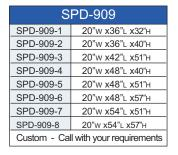



SPD-909-8 20"x54"x57"

SPD-909

Standard Carts Include:

- Standard perimeter bumper
- Variety of Interiors •
- Doors with stainless steel hinges and lock
- Handles on top or recessed
- Top quality standard 5" or 6" • non-marking casters and wheels





Variety of Interior Shelving **Options or Custom**





SPD-904 - We can make covers or other carts at your facility. Call for pricing.



be added to 907 and 904 models - Call

Silver Standard	Vanilla
nampagne	
	meter er Colors
Blue	Off White
Black	





For Assistance with this Product - Call our Experts at 800-826-1245







Aluminum Fabrication for Durability Light Weight and Easy to Push Custom Capabilities



CS-1: Perfect for light linen and housekeeping duties between rooms. Narrow enough to roll inside room and can have locking doors. Recessed top and lower drawer assists with supplies or lap top computer storage. Color shown: Vanilla



My Express Cart: A Class Act in any facility! Furniture like Finish on this Janitorial or Housekeeping/Linen model looks perfect in any environment and is affordable. Shelving area can be modified to your specifications. Bag area swings over to opposite side to allow for mop, micro-fiber or vacuum.


Locking Door Available! Color shown: Upgraded Walnut



TD-200-LD: Rounded Corners, Locking Doors & Color Coordinated Frame makes this cart a **Beauty...** but don't be fooled it is a **workhorse too!** Large Linen storage area, recessed top, tote for supplies and more... Variety Exterior Colors Available -May be customized.

Variety of Exterior Colors







CS-2, A sister cart to the CS-1, with room for a vacuum or order it without soiled bag and place micro-fiber cleaning utensils in this area. Locking Door available. Color shown: Vanilla



SPD-907, One of our classic models: standard and custom sizes. Top may be flush, recessed or have laptop guard. Locking Door and Tote Box Drawers and many more options can be added. Color shown: Silver with Tan Front Cover.



L-66 Mini:

A time-tested model, Since 1961! Locking doors or Vinyl Front Cover seal the cart. Several Sizes Available and many Options can be added. Color shown: Oak

Customize these models to your requirements - it's easy and affordable





See Next Page for Sizes, Options and Features. For Assistance with this Product - Call our Experts at 800-826-1245



960 Crossroads Blvd. • Seguin, Texas 78155 • Local & Int'l Ph: 830-401-4400 Fax: 830-401-0600 www.tgind.com • Email: tgcarts@tgind.com • Toll Free 800-826-1245



9





Specifications, Options and Features

Model Descriptions	(S-1	(5-2	TD-200-LD	MY EXPRESS	SPD-Series		HUSKY 100-R
	20" W x 40" L 45" H	22"Wx42"L 45"H	22" x 38"L x 48" H	25" W x 38" L 42.5" H	11 standard sizes	Over 8 sizes Easily customized	Over 10 different sizes
Standard Features	Aluminum lightweight, easy to roll Large wheels and casters, wheel base, Pivots 360° Perimeter bumper Recessed top, drawer and 3 linen shelves Collection bag Push handle at ergonomic height Onoice of Exterior & Frame Colors Variety of bag colors Available with door	Aluminum lightweight, easy to roll Large wheels and casters, wheel brake, Phots 360° Perimeter and rolling bumpers Receised top, drawer and 3 linen shelves Collection beg Push handle at ergonomic height Vacuum rack Choice of Extentor & Prame Colors Variety of bag colors Available with door	Aluminum lightweight, easy to roll Large wheek and casters, parking brake Rolling bumpers and perimeter bumper Recessed top 4° deep amenity drawer with dividers Z shelves, adjustable Collection bag Push handle at ergonomic height Available with or without door Choice of Exterior & Frame Colors Variety of bag colors	Aluminum lightweight, resys to roll Large wheels choice for either carpet or tile surfaces Receised top 5" 2 shelves, adjustable Collection bag, uniquely, convertible to other side of cart, reveiing a lower platform for janitorial tasks, if needed. Rolling bumpers and perimenter bumper Cabinet door available Cabinet door available Cabinet can be made larger or smaller Variety of Exteror Colors Oncies of Bag Colors	Aluminum light- weight, easy to roll Enclosed with front cover or security doors, locking Variety of shelving amangements & custom available Large non-markeing wheels for any surface Recessed Push Handles Towing options— contact us Ask for this models cut sheet	Enclosed cart, aluminum lightweight, easy to roll Choice of shelping designs, horizontal or multi-compartments Large Non-marking ball bearing wheels Choice of caster arrangements Push handles Enclosed with front cover or locking doors Full perimeter bumbers Ask for this model cut sheat	Hybrid wire cart equipped with durable SOLID RASE • A Adjustable sheres - One positioned at top to hold cart cover in place • Enclosure bars to keep linen in the cart • Full perimeter bumpers • Large Non-marking superior wheels and casters • Optional push handle • Optional staph check drape cover in variety of colors
Custom Cart Options				ions; please call to	-	5.	
Choose from the below options to customize your cart Collection Bags and Front Covers Exterior Colors & Frames Frames							
		F	rames 5		Upgra	or	
			A Few Of Our	Standard Feat	ures		
		Large Ball Be Wheels, Non-M & Premium Ca	larking	ke EZ to Unload Erg Bags		Models Meet nt Commissiion des and Fire gulations	
	<u>_</u>	1	lecni A division	of TOL UK	adu		52

FIRE RETARDANT







STERILE TRANSPORT CARTS



SPD-900-SS MODELS

Aluminum Cart Specifications:

- All anodized aluminum construction with reinforced shelves
- Superior Casters: 6" or upgrade to 8"
- Wheels: 6" x 2" or 8" x 2", TPR non-marking all surface*
- Heavy Duty Perimeter Bumper
- Recessed Handles
- Stainless Hardware on locking door models **Upgrades:**
- Custom Sizes or Features
- Directional Locking Casters
- Parking brakes
- Superior Grade anodized aluminum will be used in If cart is to be placed in a sterile processing machine.
- Covertible shelves for soiled return

*Other types of wheels available - please call



Locking Door Model:

- 2 shelves, fixed or adjustable, plus base or convertible shelves
- 3 Point aircraft locks and Stainless Steel Hinges
- Optional Digital Locks

SPD-900-SS		
SPD-909-SS-1	24"w x40"L x 60" or 66"н	
SPD-909-SS-2	24"w x48"∟ x 60" or 66"H	
SPD-909-SS-3	24"w x60"∟ x 60" or 66"H	
SPD-909-SS-C	Your Custom Size	
SPD-UCSM	Optional Metal Convertible	
	Shelving	



Open Style Carts:

- 2 shelves, fixed or adjustable, plus base or convertible shelves
- Vinyl Drape Cover, Zipper or Velcro closures

SPD-904-SS		
SPD-904-SS-1	24"W x40"∟ x 60" or 66"H	
SPD-904-SS-2	24"W x48"∟ x 60" or 66"H	
SPD-904-SS-3	24"W x60"L x 60" or 66"H	
SPD-904-SS-C	Your Custom Size	
SPD-UCSM	Optional Metal Convertible	
	Shelving	

Enclosed Cart -Flexible Vinyl Front Cover:

- 2 shelves, fixed or adjustable, plus base or convertible shelves
- Choice of Colors for Vinyl Front Cover, Zipper or Velcro closures


SPD-907-55	
SPD-907-SS-1	24"w x40"∟ x 60" or 66"н
SPD-907-SS-2	24"W x48"L x 60" or 66"H
SPD-907-SS-3	24"W x60"L x 60" or 66"H
SPD-907-SS-C	Your Custom Size
SPD-UCSM	Optional Metal Convertible
	Shelving

SPD-907-SS

Please Call One of Our -1245 Custom Si







enerving	Security transport buckles on cover –
	available
Please Call One	e of Our Cart Experts Today 800-826-1245 Custom Sizes and Features Available
For Assistance wit	th this Product - Call our Experts at 800-826-1245



Specifications & Options SPD-900-SS Series



Standard with superior quality 6"x2" or 8"x2" casters and non-marking TPR ball bearing wheels. Upgrades: * Optional treads available * Stainless casters available



Digital lock works in combination with standard 3-point door lock/latch

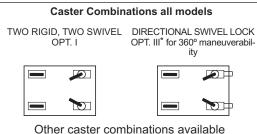


Movable Shelf Dividers

Aluminum Anodized



Parking Brake







Towing hitches and powertugs available Call our office for complete details

UCSF CLEAN LINEN 15L L&D Cart "C" Area # 75 Logo or Information stenciled onto cart



Metal ID Holder

Drape Covers



Cart Cover Colors: Mauve, Dark Green, Tan, Dark Blue, Grey, Teal, Slate Blue, Transparent and custom. Fire retardant. Logo or Stenciling - Call for pricing.







Optional: 1) Tote Drawers, 2) Metal Drawers on Glides or 3) Pull-Out Shelves







Metal Shelving For Assistance with this Product - Call our Experts at 800-826-1245

Wire Type Shelving







Options and Accessories For Aluminum Carts


800-826-1245 = tqcarts@tqind.com

Cover Color Choices

Teal



Gray



Tan

Double Pass Thru Covers

Consists of Vinyl Pass Through Strips &

Vinyl Drape Cover in your choice of

colors - see above

DPT-1006

Custom

Transparent TFC-100



See Through Inventory Pocket Sewn on Cover 9"x14" or Custom Traninvpocket

Slate Blue



Collection Pouch

Fits on push handles

16"wx32h" KP1

16"wx20h" KP2

Off White

Choice of Velcro or Zipper Closures



Supply Pouch Attaches to push handles 6 Pocket KP-6 9 Pocket KP-6



NEW Pass Thru Cover

PT-1006-012

Exterior Color Choices



Vanilla* Silver Oak³ Champagne³ Standard

*Upgraded colors are an additional 5% charge

Caster Options



P

Standard **Option I** 2 Rigid and 2 Swivel

Upgrade Option II 4 Swivel with Directional lock of 2 rigid and 2 swivel

Parking Brake Options

Perimeter Bumper Colors

Dark Grav





Towing Hitches





Dual Caster Hand Brake

Stops cart Immediately

6824 6826 6828 6828-T Loop and Pintle Catch 6830

Towing Hitch Custom Call for pricing



Upgrade Wheels



Upgrade to 8" Wheels and Casters Upgrade 8"



SPD & Small Cart Series Only Upgrade to 6"x2" Wheels & Casters

Pneumatic Wheels Available for outdoor towing - Call for pricing









Options and Accessories For Aluminum Carts 800-826-1245 • tqcarts@tqind.com

All L-Series - Optional Interior Shelving





*Indicates Additional Cost



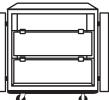
STYLE K

TWO TOTE BOXES





ONE CONVERTIBLE SHELF



STYLE N TWO CONVERTIBLE SHELVES For Carts Over 60" High



Rolling Corner Bumpers: Protects cart especially during transport RB-123




Movable Shelf Dividers SD-100



Logo or Information stenciled onto cart



Metal ID Holder ACH-100



Tote Drawers - See below sizes & prices
 Metal Drawers on Glides - Call for pricing
 Pull-Out Shelves - Call for pricing



Digital lock works in combination with standard 3-point door lock/latch DL-767



Supply or Laptop Storage Topper Ledge: Add this to any L-Series or SPD Cart L-Series Top-100 SPD Series & Small Carts Top-200



Small: 11"x17"x3.5" **TB2-3.5**

Medium: 17"x22"x3.5" **TB3-3.5** Large: 17"x22"x5" **MTB-35**

Totes ship standard with 2-4 dividers (Depending on the size of the tote) - Additional dividers available Totes also available in other sizes - Contact us for details Additional Dividers for Totes **TBS-3.5**





Options for Transportation 800-826-1245 • tqcarts@tqind.com



The Ergo-Express® Power Drive Option can be added to any heavy linen, trash, or supply cart. 1000lb weight capacity allows one person to safely transport a heavy cart while greatly increasing your operational efficiency and virtually eliminating push/pull injuries.

Call for additional information on this product.



The Ergo-Express® Motorized Tug is designed to pull heavy linen, trash, and supply carts. 2500lb weight capacity allows you to pull "train" multiple carts at once. The Motorized Tug will greatly increase your operational efficiency while virtually eliminating push/pull injuries related to transporting heavy carts.

Call for additional information on this product.

PROUDLY MAD



Getting to know TECNI-QUIP Carts

2013 is a Special Year for TQI IIc as we are celebrating our 52th year in business as family owned and managed company.

Our founders Charles and Jane served their country during World War II (Charles Clement an Army Captain and Jane employed as a Civil Service Secretary for the War Department) they met while deployed in the Panama Canal Zone in 1944 and were soon married. In 1950, as so many GI's did, they moved to the Los Angeles area where Jane worked as an Executive Secretary to a Fortune 500 company and Chuck (with the help of the GI Bill) pursued his degree in Aeronautical Engineering.

In 1961 not satisfied with designing aircraft and working for large companies, Jane and Charles became entrepreneurs and founded TECNI-QUIP, in a borrowed garage filled with tools, a drafting board and many dreams. Within a few years they were designing and building linen carts for local Los Angeles area hospitals. Soon Charles was traveling (with carts in tow) up and down the West Coast while Jane maintained the office and staff.

By 1966 -with the birth of the L –Series models of enclosed linen carts - TECNI-QUIP carts were sold coast to coast. The strength, durability, mobility and creativeness of the L- Series models has never been surpassed (carts 45 years old are still in service today - weekly we receive requests for replacement parts & covers). Since its inception in 1966, the L-Series has been manufactured daily in our factory; pleasing our year old founder, Charles who sadly passed away in August 2012 at the age of 93 years young.

In 1984, after years of designing and manufacturing Brand X's filters, Charles began Clean Cycle Systems lint filters – with the help of Jane. Soon distributors nationwide began selling these reliable and well designed units. Today CCS models range from the simplest design for OPL laundries to large advanced models that can process lint from multiple dryers. From Bill Gate's home in Seattle to Dubai, U.A.E. – there is Clean Cycle System's filter collecting lint!

Today, we strive to retain the original integrity, craftsmanship and attention to detail in our manufacturing process and in our product models that Charles and Jane founded the company on. You will also find that we have retained the "Jane C. Method" of professional customer service – designed to respond accurately and efficiently to your request.

Please contact our knowledgeable staff for details on our products at: **800-826-1245** or Email to: tqcarts@tqind.com





